Sefram **EKPRECISION**

MULTI-CHANNEL RECORDER

🛛 💿 🔜

9

DATA ACQUISITION SYSTEMS

-





Folow us on:



Sefram Data Acquisition Systems: A Very Long History!

With the release of this new catalog, Sefram introduces its new Data Acquisition System, the DAS1800! This is a world-first, as no other manufacturer to date can offer you the same advantages. It's the result of over 70 years of work that has seen data acquisition systems evolve to reach this level of technology and user-friendliness.

Sefram offers a complete family of data acquisition systems allowing the recording of 2 to 200 measurement channels, all equipped with a touchscreen displays easy to use. Our DAS220 / DAS240 family is aimed for industrial process control applications and environmental sensor monitoring. The DAS30/50/60 series, on the other hand, are designed for motor monitoring, electrical network analysis, and industrial applications.

Finally, for the most demanding applications, we have developed the DAS1800, the latest addition to our data acquisition systems. With new features such as simultaneous recording at multiple sampling frequencies on the same signal, recording at 1MHz up to 40 channels, and the ability to perform multiple measurements on a single physical signal, the DAS1800 will meet all your expectations.

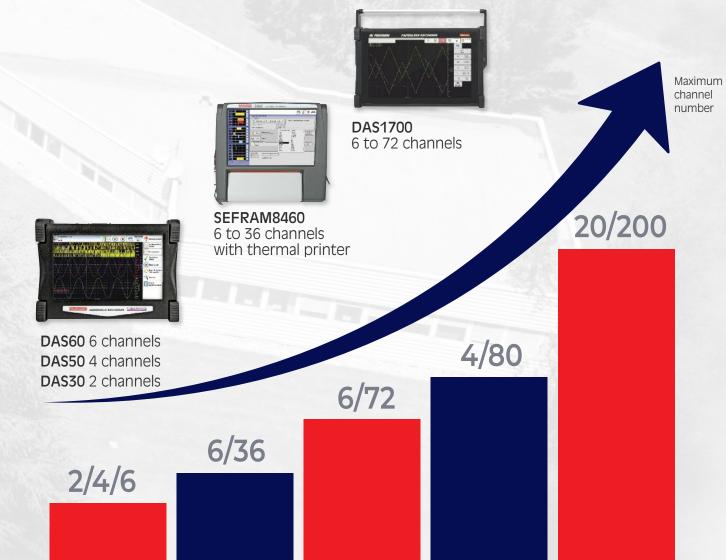
With its 10 module slots and the availability of 3 acquisition modules, the DAS1800 is THE modular data acquisition system that will adapt to your needs.



DAS220 10 channels DAS240 20 à 200 channels



DAS1800 4 to 80 channels



DAS220 / DAS220BAT

Portable 10-Channel Data Recorder

The DAS220 is a portable and rugged datalogger performing measurements virtually anywhere. With 10 multiplexed inputs and convenient screw terminals, the DAS220 makes it easy to measure common process parameters including voltage, current, temperature, pressure, and more.

The DAS220 also provides 12 digital inputs, 4 timing inputs, and 4 alarm outputs for process monitoring applications.

Features and benefits:

- Wide 10-inch touchscreen TFT display
- 10 built-in multiplexed analog inputs
- Extended battery life of up to 15 hours (-BAT)
- Versatile temperature measurements using thermocouples and Pt100 / Pt1000 temperature sensors
- Measure voltage to ± 100 V, resistance to 10 k Ω and current (with optional shunt input-terminal block)
- 16-bit resolution
- Recording interval (sampling rate) up to 1 ms
- 12 logic input/output channels
- 4 timing logic input channels for pulse count, frequency and PWM measurements
- 4 alarm outputs
- WiFi monitoring and control (standard USB WiFi dongle required)
- 32 GB internal solid state memory
- 2 USB Host ports and 1 LAN interface
- Available LabVIEWTM drivers
- Virtual Networking Computing (VNC) capability for replicating the instrument's front panel interface on a PC




10-channel analog module

Featuring a 10-inch touchscreen display and intuitive user interface with large icons, it is easy

to configure channels and view measurement data. The convenient channel setup menu displays the settings for all 10 channels including measurement type and scaling. To view live data, select from numerical, time-series graph, or X-Y plot display setup modes.

The DAS220 is ideal for acquiring and storing data over extended periods of time. Data is saved in the internal memory and can be transferred to an external USB flash drive. When equipped with the optional internal battery, the DAS220 can log data for up to 15 hours without connecting to external power.

The DAS220 also provides ethernet connectivity and LabVIEWTM drivers for remote configuration, instrument control, and viewing data. Free PC operating software is also available for viewing acquired data and file conversions.



10 multiplexed analog channels are integrated for portability

Applications:

- Temperature logging with thermocouples and platinum resistance temperature sensors
- Voltage measurements from \pm 0.5 mV to \pm 100 V (CAT I 100 V)
- 4-20 mA measurements
- Frequency, pulse totalization and pulse rotation measurements, which can be expressed in RPM (rotations per minute)



Portable Multi-Channel Data Acquisition Recorder 20 to 200 channels

DAS240 / DAS240BAT

The DAS240 is ideal for measuring and recording common parameters such as voltage, current,

temperature, pressure, and more with sampling rates up to 1,000 samples per second. It includes 20 multiplexed analog inputs with convenient screw terminals, and an expandable design to support up to 200 channels. This data logger also provides digital inputs and alarm outputs for process monitoring applications.

Features and benefits:

- Wide 10" touchscreen TFT display
- Extended battery life of up to 15 hours (-BAT)
- 20 multiplexed analog input channels, expandable to 200 channels
 Versatile temperature measurements supporting thermocou-
- ples and Pt100 /Pt1000 temperature sensors
- Measure voltage to ± 100 V, resistance to 10 k Ω and current (with optional shunt input-terminal block)
- 16 bit vertical resolution
- Recording interval (sampling rate) up to 1 ms
- 12 logic input/output channels
- 4 timing logic input channels for pulse count, frequency and PWM measurements
- 4 alarm outputs
- 32 GB internal solid state memory
- WiFi monitoring and control (standard USB WiFi dongle required)
- 2 USB Host ports and 1 LAN interface
- Virtual Networking Computing (VNC) capability for replicating the instrument's front panel interface on a PC



A 20-channel multiplexed module delivered as standard.

Measurements can be viewed graphically and numerically on the 10-inch color touchscreen. Icon driven menus make it easy to navigate through the user interface, and a channel setup screen displays the settings for all channels including measurement type, filter settings, and scaling.

The DAS240 provides LAN connectivity and LabVIEWTM drivers for remote control and logging data directly to a PC. Free additional software is also available for viewing acquired data, transferring files, and exporting to common file formats.

The DAS240 data acquisition recorder features 32 GB of solidstate memory for recording data over extended periods of time. When equipped with the optional internal battery (-BAT option), the DAS240 can run for up to 15 hours without connecting to external power.




DAS240 equipped with 40 measurement channels



20-channel multiplexed modules (Reference: 902401000).

An evolving and flexible solution with 20-channel measurement modules

Are your applications evolving? Do you need more channels? The DAS240 is scalable and can adapt to your needs! You can increase the number of channels up to 200 channels, in increments of 20 channels. The 20-channel modules (ref: 902401000) are all identical and versatile: they allow for voltage measurements, thermocouples, Pt100-1000, and come with their connectors and a mechanical piece that enables them to be securely attached to each other.



Reference: 902407800

for DAS240



50-ohm shunt (4-20mA) for DAS220 and DAS240 **Reference: 902406500**

Data acquisition system from 10 to 200 channels

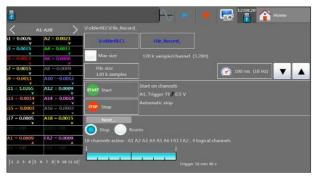
An intuitive man-machine interface



Large display with icon-driven menus for easy setup and operation $% \left({{{\boldsymbol{\sigma }}_{i}} \right)_{i \in I}} \right)$

-									н		
<				A1-A2				Reset Min/Max			>
CH	Value	Min Mu	e CH	Value	Min	Max	CH	Value		Min	Max
A1	Channel A1 = 0.0024	v -0.0058 0.00	49	Channel A9 = -0.0017	v -5.000	a a.oa3a	A17	Channel A17 = 0.0005		-5.0000	0.0040
A2	Channel A2 = 0.0024	¥ -3.0000 0.00		Channel A10 = -0.0029	V -5.000	0 0.0015	Ats	Channel A18 = 0.0008		-5.0000	0.0040
AB	Channel A3 = 0.0017	v -3.0000 0.00	A11	Channel A11 =-0.0040	v 5.000	a a.pa4s		Channel Alls = Off			2
.64	Channel A4 = 0.0015	y 3.0000 0.00	A17	Channel A12 =-0.0021	v 5.000	et 101.15	-				
AS	Channel A5 = 0.0005	y -5.0000 0.00	413	Channel A13 = -0.0017	V -5.000	0 0.0040	FA1	funct A1 = 0.0008	A	-0.0058	0.0052
A6	Channel A6 =-0.0003	y -5.0000 0.00	-14 AL4	Channel A14 =-0.0024	v ·5.000	0 0.0040	FA2	= 0.0008		-0.0058	0.0050
AZ.	Channel A/ =-0.0014	v -5.0000 0.00	47 A15	Channel A15 =-0.0014	V -5.000	0.0038	1.5.3	= Off		144	
All	Channel A8 =-0.0024	v -5.0000 0.00	3 11	Channel A16 = -0.0014	V -5,000	0 0.0040	101				

Digital display of measured values



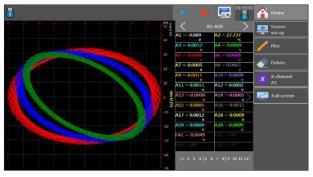
Comprehensive triggering capabilities: Configure triggers on analog and logic channels. Select from multiple combinations of thresholds, channels and conditions



Rack mounting Reference : **902209000**

		-			_			-			
<	A1 💿	A2 0	A3 📀	A4 0	A5 👩	A6 O	A7 0	^{A6} O	A9 🔿	A10 0	\rightarrow
											Name
Туре					Voltage						Туре
filter					No filter						Filter
Samp. Period					3.005						Samp. Period
Function											Function
Range											Itange
enter zero					nv						Conter zer
Max.											Max.
Min.					-5 V	~5 V		-3 V			Min.
hreshold T1											Threshold 1
treshold 17					-0.5.V						Threshold T

Channel setup displays all parameters on a single screen



XY mode for plotting one varying voltage versus another



Math functions between channels



Montage Rail Din Reference : **902403000** for DAS240 (up to 60 channels) Reference : **902201000** for DAS220

Data acquisition system from 10 to 200 channels

DAS220 / DAS240

A data acquisition system that allows you to perform your initial analyses on the 10-inch color screen



Display of recorded data, with zoom and cursors.

\SD card\	File_Record_0158.rec
► FolderREC	36.87 ko - 30/09/2016 13:56:24
► FolderBMP	File_Record_0157.rec 37.71 ko - 30/09/2016 13:56:20 File_Record_0156.rec
	36.69 ko - 30/09/2016 13:56:14
	File_Record_0155.rec
	36.67 ko - 30/09/2016 13:56:10
	File_Record_0154.rec
	37.76 ko - 30/09/2016 13:56:06
	File_Record_0153.rec
	36.66 ko - 30/09/2016 13:55:58
	File_Record_0152.rec
	37.85 ko - 30/09/2016 13:55:54
	File_Record_0151.rec
	29.78 Go libres sur 30.00 Gp

File management directly on the DAS220 or DAS240.

A complete range of accessories

902209000	Rack Mount for DAS220 and DAS240
902401000	20-Channel Measurement Box for DAS240
902408000	Rugged Carrying Case for DAS240, DAS220
902201000	Din Rail Mount for DAS220
902403000	Din Rail Mount for DAS240
902402000	WiFi Option (on USB)
917008000	Isolated Logic Channel Box
902407000	Logic Channel Breakout Cable
902406500	4-20mA / 50-ohm Shunt

A robust carrying case (optional)





Wi-Fi connections with the dongle (reference **902402000**). The VNC application allows you to control all the functions of the DAS240 and DAS220.





Optional accessories



The 50-ohm shunt can be used to record the output of 4-20 mA loop sensors. Ref: **902406500**



Rugged carrying case. Ref: **902408000**



1 set of 20 spare analog input connectors. Ref: **902401050**



Logic channel connection cable. Ref: **902407000**



Isolated logic channel box. Ref: **917008000**



DAS30 / DAS50 / DAS60

Portable data acquisition systems with 2, 4, 6 analog channels

Dedicated to industrial maintenace with up to 9.5 hours autonomy

A range of devices for all your applications

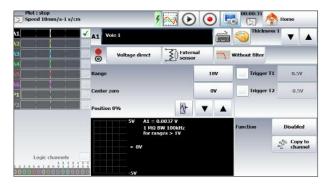
Features and benefits:

- Fast 1 MSa/s sample rate (memory mode) and 100 kHz bandwidth for capturing intermittent events
- \bullet Accurately view and record signals from ±1 mV to ±500 VDC and 424 VRMS
- CAT III 600 V rated isolated channels
- Wide 10-inch touchscreen TFT display
- Capture mixed signals with one instrument, such as high voltage/current waveforms, temperature and logic data
- Battery life up to 9.5 hours
- \bullet 64 GB (DAS60) and 32 GB (DAS30/50) built-in solid state memory
- 2, 4, or 6 universal analog channels
- 14-bit resolution
- 16 logic input channels
- Temperature measurements supporting thermocouples and Pt100/Pt1000 sensors
- Frequency counter
- WiFi monitoring and control (standard USB WiFi dongle required)
- 2 USB host ports and one LAN interface
- Free software for control and analysis
- Virtual Networking Computing (VNC)
- 110 mm integrated thermal printer (optional)



An intuitive interface for easy use

The DAS 30/50/60 data acquisition systems are equipped with a 10-inch touchscreen. The user interface becomes fully interactive



		Setup	Channels	Direct
6		🔏 Trigger	Channels and functions On / Off	Memory
14 15		Logic channels		File mode
16 •1		⊘ xv		Go/No-go mode
2			Record	Power analysis
		(the second seco		Startup
	channels		Replay memory	

Feature	DAS30	DAS50	DAS60
Isolated Universal Channels	2	4	6
Maximum Sampling Rate (Memory Mode)	1 MSa/s	1 MSa/s	1 MSa/s
Maximum Sampling Rate (File Mode)	200 kSa/s	200 kSa/s	500 kSa/s
110 mm Thermal printer	Factory option	Factory option	Factory option
Memory	32 GB	32 GB	64 GB
2 Pt100/Pt1000 Inputs	Factory option	Factory option	Included
Power Analysis	Single-Phase	Single-Phase & Delta (Aron)	Single-Phase & Delta (Aron),
			Star
Power Analysis Frequency	50/60 Hz	50/60 Hz	50/60 Hz and 400 Hz
PWM Analysis	-	-	Included
Alarms	2	2	4




Portable data acquisition systems with 2, 4, 6 analog channels

DAS30 / DAS50 / DAS60

An ergonomic design

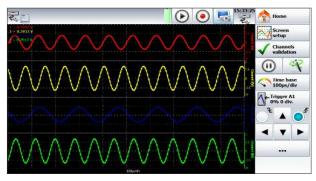
DAS60



Many features

							8:45:19	not f	
A1	0	A1O	A2 ()	A3 🔿	^* O	A5	A6	PUL	P12
A2 A3	Nama	Channel 1	Channel 2	Channel 3	Channel 4	Channel 5	Channel 6	PT1 el P1	PT2 el P2
	Туре	Thermocou ple K Compensat ed	Voltage direct	Voltage direct	Voltage direct	Voltage direct	Voltage direct	Pt100 2 wires 0.00 S	Pt100 2 wires 0.00 Ω
A6	Filter	Without filter	Without filter	without filter	Without filter	Without filter	without filter	10 Hz	10 Hz
P2	Function	Disabled	Divabled	Disabled	Divabled	Divabled	Disabled	Disabled	Disabled
	Kange	60°F	19	200V	17	2007	17	100°C	100°C
	Center zero	70°F	ov	ev	ev	ov	ov	0°C	0°C
	Hat.	100*F	0.5V	100V	0.5V	100V	0.5V	50°C	50°C
	Min.	40*1	-0.5V	-100¥	-0.59	-1007	-0.5V	-50°C	-50°C
Logic channels	Threshold TI	0.5*F	0.5V	0.5V	0.5V	0.5V	0.5V	0.5°C	0.5*C
000000000000000000000000000000000000000	Threshold 12	-0.5%	-0.5V	-0.5V	-0.5V	-0.5V	-0.5V	-0.5*C	-0.5°C

The channel configuration table displays all the parameters on a single screen.

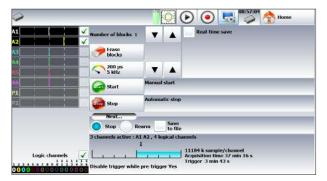


Display mode similar to that of an oscilloscope with a bandwidth of 100 kHz.

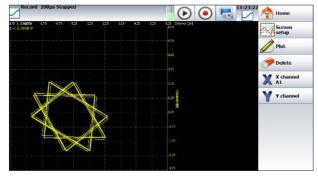
Portable data acquisition systems with 2, 4, 6 analog channels

Record 200ps Stopped	D8553:48
A1 = 4.954 V	A2 = 9.999 V
A3 = 0.08 V	A4 = 0.99 mV
Cliannel 5	Channel 6
A5 = 0.03 V	A6 =- 0.35mV
P1 > 50.000 °C	P2 <-50.000 °C
00000000	

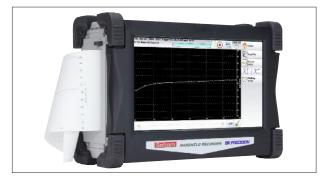
Numerical display of measured values.



Comprehensive trigging capabilities: Configurate triggers on analog and logic channels. Select from multiple combinations of thresholds, channels and conditions.



XY mode for plotting one varying signal versus another.



Optional thermal printer enables hard copies of recorded data.

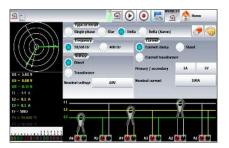
A complete power analysis mode



Visualization of curves and harmonic analysis up to the 50th order.

<u>a -</u>		9			A House	
1	Heastronest	No. Nez	databaking at	Nummer	No. 164.	
$((A \otimes))$	0 01.886	0 80¥	1	Frequency	0 100	1
(ADD)	🗊 п кинь	U 200A	1	UI RM5	0 88 V	
1- 3.05 V	PAliec(P)	40 40 kW	1	01.895	0 80 V	
1 - 10.10 V 1 - 10.10 V	HP Pawer factor	1 1	1	0 01 895	U 89.V	
	UI Crest factor	0 10	1	UI RMS	0 83 V	
- NRG- > 50.000 %C	🔘 11 Ustorban (IMU)	0 600%	1	01 19/5	0 80 V	
	🖗 нос	-30 20 A	1	UI MAS	0 00 V	

Select which measurements are displayed on screen



Choose from three phase configurations Delta, Delta (Aron) or Star



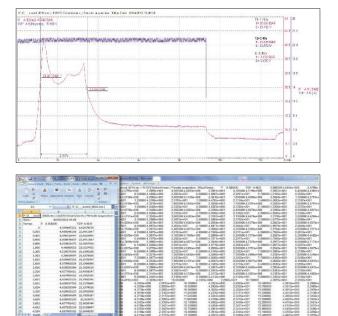
Sefram Viewer

This free and license-free software comes as standard. It allows for recording visualization and data export to other applications. Cerame Viewer simplifies the analysis of acquired signals.

*Available for download on the Sefram website

Features

- Printing of curves
- Display of values
- Cursors and zoom
- Concatenation of files
- 8 mathematical functions
- Annotations up to 120 characters
- Export in bitmap, Excel®, txt, csv
- Configure the visualization



Sefram PILOT®

This free software is provided as standard. It enables the configuration and remote control of Sefram data acquisition systems via Ethernet. *Available for download on the Sefram website.



Optional accessories

Current clamps

SP 201 - 200 ÅAC, 10mV/1A, ø 15 mm.
SP 221 - 10 AAC, 100mV/1A, ø 15 mm.
SP 230 - 1200 AAC, 10mV/1A, ø 50 mm.
SP 261 - 1200 AAC, 10mV/1A, ø 50 mm.
SP 270 - 2000 AAC, 1 mV/1A, ø 70 mm.
A 1587 - 3000 AAC, 0.333 mV/A, ø150 mm / Flex *Shunts*Banana plug shunts (low voltage)
910007100 - Shunt CA 0.01 ohm: 3 A
910007200 - Shunt CA 0.1 ohm: 1 A
989007000 - Shunt CA 50 ohm: 0.05 A
989006000 - Shunt CA 10 ohm: 0.15 A
Wire shunts
207030301 - Shunt 0.01 ohm: 30 A max





Logic channels 917008000 - Adapter box 16 isolated logic channels 902407000 - Logic channel cable Carrying case 903001000 - Printing module Printing module 903002000 - Printing module Consumables 837500526 - 10m roll paper 2-channel Pt100/Pt1000 option for DAS30 / DAS50 903003000 - 2-channel Pt100/Pt1000 19-inch rack mounting kit 903004000 - 19-inch rack kit





High Speed Data Acquisition System, up to 72 analog channels

The DAS1700 combines fast-sampling rates, a large hard drive, and a 15.6" touch screen display. With 3 slots for measurement boards, the DAS1700 can be configured for your specific application. Choose any combination of 4 measurement boards for measuring voltage, current, temperature, and strain.

For capturing high speed or transient signals, the DAS1700 can simultaneously acquire and record 36 channels at 1 MSa/s, or 6 channels to the hard drive. It also comes with a 500 GB solid state hard drive for storing large amounts of data.

The secondary file function allows you to record low and high-speed data in separate files to reduce file sizes.

A variety of options are available to extend the functionality of the DAS1700 including battery operation, IRIG and GPS synchronization, CAN and LIN inputs, and an extension unit which provides 3 additional measurement board slots.

Features and benefits:

• 1 MSa/s sampling rate on up to 36 channels simultaneously Up to 72 analog inputs (with multiplexed board and extension option)

- Measure up to 1000 VRMS
- 3 slots for measurement modules (expandable to 6)
- 4 measurement board types:
 - Universal (6 ch)
 - Multiplexed (12 ch)
 - Strain Gauge (6 ch)
 - High Voltage (6 ch)
- Temperature measurements with thermocouples and RTDs (Pt100/Pt200/Pt500/Pt1000)
- 500 GB internal SSD hard drive (2 TB optional)
- Power Analysis mode for 50 Hz, 60 Hz, 400 Hz, and 1 kHz single or 3-phase electrical networks
- Advanced calculations and user defined math functions
- Battery option (up to 2 hours)
- 16 logic input channels
- Wide 15.6 inch touchscreen display
- Optional IRIG and GPS synchronization
- Optional CAN and LIN inputs (2 ports each)
- 4 USB host ports, LAN interface, and VGA outputs
- WiFi monitoring and control
- Rugged carrying case included



Configure the DAS1700 to fit your needs with any combination of module boards with up to 3 in the base unit, or up to 6 with the extension option

Universal Board	
High Voltage Board	
Multiplexed Board	(anne anen anen sone sere sere sere sere sere sere sere se
Strain Gauge Board	BORTONO REFERENCE REFERENCE STREAMENTS BRANKING PARAMENTS



Extension option for up to 6 measurement boards

	Universal	High Voltage	Multiplexed	Strain Gauge	
Channels	6	6	12	6	
Maximum Voltage	± 500 V or 424 VRMS	± 1000 V or 1000 VRMS	± 50 VDC	± 50 VDC	
RMS Voltage	V	V	-	-	
Resolution	14 bits	14 bits	16 bits	16 bits	
Sampling Rate	1 MSa/s	1 MSa/s	5 kSa/s	100 kSa/s	
Voltage	 ✓ 	V	 ✓ 	 ✓ 	
Current	 ✓ 	V	 ✓ 	 ✓ 	
Fréquency	V	 ✓ 	-	-	
Thermocouple	v	 ✓ 	V	 ✓ 	
Counter	 ✓ 	 ✓ 	-	-	
Power Analysis	 ✓ 	 ✓ 	-	-	
RTDs	-	-	Pt100/Pt200/ Pt500/Pt1000	Pt100/Pt1000	

High Speed Data Acquisition System, up to 72 analog channels

DAS1700 / DAS1700SV

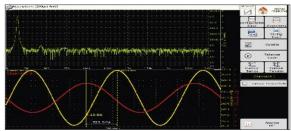
Comprehensive triggering capabilities

Configure triggers on analog and logic input channels. Select from multiple combinations of thresholds, channels and conditions.



Tools to match your measurements

FFT analysis



FFT analysis is performed in real time. All functionsall functions with ease.

SENT sensor analysis and PWM measurements

										0	0	
P	Valid	Nom		Freq	FIMM	5	Valid	Nors	5	Tick	CRC	
PL	On	Voie G13	1.5V	910.0Hz	70.0%	51	On.	Vole G33	1.5V	3.2us	DK	Validite option
102	On	Voie G14	1.5V	911.0Hz	71.0%	52	Ori.	Voie G34	1.5V	3.2us	DK	- Sams
12	Gn	Voie G15	157	912.0Hz	72.0%	53	On	Voie G35	1.5V	3.205	DK.	O avec
Pt	On	Voie G10	1.5V	913.0H2	73.0%	56	On.	Voie G36	1.5V	3.205	DK.	The second
P5	Off	Vole 617	1.5V			55.	Off	Vole G37	1.5V			(Vitesse) Rapide
16	Off	Voie G18	1.59			56	Off	Yold G38	1.57	-		and a second
117	Off	Voie G19	1.5V			57	110		1.59			O Lente (1s (1Hz))
P 5	off	Vole 62.6	1.5V		1	58	190	Voin GAD	1.5V	1		
12	Off	Ville 021	1.54			59	007	Vole G41	1.59	() () () () () () () () () ()		
P10-	Off	Voie G22	1.5V			510	.0ff	Vise GL2	3.59	· · · · ·		
119	Off	Vole G23	1.5V			511	Off	Vore G43	1.59			
P12	011	Vole G24	1.59			512	Off	VDH G44	1.59	-		
P13	011	Voie 025	1.5V			\$13	001	Visu G45	1.5V			
P.I.4	off	Vole 028	1.99			514	on	VINE G48	1.5V			
PIE	off	Voie 627	1.5V			515	Off	Voie G47	1.59			
024	Off	Voin G28	1.99			518	Off	Vole G48	1.5V			
P17	Off	Voie 629	1.5V			517	Off		1.5V	2		
PIH	0#	Voin 636	1.57			518	DH		1.5V			
P19	off	Voto G31	150			\$19	Off		1.39			
P20/	Off	Voic G32	1.57		1	\$20	- DRI		1.5V			

Display screen for PWM measurements and SENT sensors

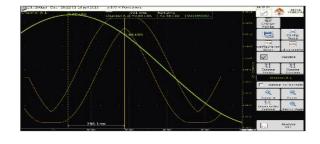
CAN-LIN Bus Analysis

This feature allows for the analysis of the following Buses:

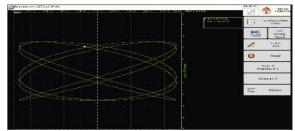
- CAN
- CAN FD
- LIN
- CAN DB

2 isolated LIN inputs and 2 isolated CAN channels are available on the rear side.

An external power supply of 5-12V is provided on the connectors.



XY mode



XY mode for plotting one varying signal versus another



Vois ON	STrace Ar	Difface.Antit Vitesse : Smm/5-2 slcm				
	10	Voles	Data	motostatage	Configur	
	77776666	CAN vote 2	33332222//33332222	-1717991288	Conngun	
	ccddeeff	CAN voie 2	89abcdet//89abcdef	-2003195205	Configur	
	ccccdddd	CAN yole 2	112233//112233	-1431651397	Common Comm	
	22223333	CAN voie 2	66667777//666677777	4369	Configuration	
	fedcba98	CAN voie 2	ffeeddcc//ffeeddcc	-1		
	33221100	CAN vole 2	ddddcccc//ddddcccc	2003195204	Enregis	
	77776666	CAN voie 2	33332222//33332222	-1717991288	-	
	ccddeeff	CAN voie 2	89abcdet/89abcdef	-2003195205	(I) F	
	eccedddd	CAN voie 2	112233//112233	-1431651397		
3	22223333	CAN voie 2	66667777//666657777	4369		
	fedcba98	CAN voie 2	ffeeddcc//ffeeddcc	-1		

Display of complete frames based on the selected BUS.

High Speed Data Acquisition System with Printer

The Model 8460 is a versatile high-speed data acquisition recorder with an integrated thermal printer. Measurement results can be viewed on the 15.4" touchscreen display, saved to the large internal hard drive, and printed on continuous 270mm wide-format paper.

With 3 slots for dedicated input modules, this system can be configured to your specific application. Choose any combination of universal, isolated high voltage, multiplexed, or strain gauge input modules for up to 36 analog inputs.

For capturing high speed or transient signals, the 8460 can simultaneously acquire and record 18 inputs at 1 MSa/s in memory mode. A variety of start and stop conditions are available including trigger on analog channel(s) level or edge, logic channel high or low, or through a designated date and time. You can also choose from a variety of actions to be performed when the recording is stopped including sending emails, printing data in memory, and changing the setup file.

Additionally, the secondary file function allows you to record low and high-speed data in separate files to reduce file sizes and minimize storage usage.

Features and benefits:

- Integrated 270mm thermal paper printer
- 6-36 analog channels
- Up to 1 MSa/s sampling rate
- 4 measurement board types:
 - Universal (6 ch)
 - Multiplexed (12 ch)
 - Strain Gauge (6 ch)
 - High Voltage (6 ch)
- Temperature measurements with thermocouples and RTDs (Pt100, Pt200, Pt500, & Pt1000)
- 500 GB internal hard drive
- Power Analysis mode for 50 Hz, 60 Hz, 400 Hz, and 1 kHz single and 3-phase electrical networks
- Advanced calculations and user defined math functions
- 16 logic input channels
- Wide 15.4" touchscreen display
- Optional IRIG synchronization
- 6 USB host ports, 1 LAN interface, & 1 VGA output
- WiFi monitoring and control



Configure the 8460 to your preferences with the 4 available measurement cards.

Universal Board	
High Voltage Board	
Multiplexed Board	(
Strain Gauge Board	

	Universal	High Voltage	Multiplexed	Strain Gauge
Channels	6	6	12	6
Maximum Voltage	± 500 V or 424 VRMS	± 1000 V ou 1000 VRMS	± 50 VDC	± 50 VDC
RMS Voltage	v	 ✓ 	-	-
Resolution	14 bits	14 bits	16 bits	16 bits
Sampling Rate	1 MSa/s	1 MSa/s	5 kSa/s	100 kSa/s
Voltage	 ✓ 	 ✓ 	V	 ✓
Current	V	 ✓ 	V	 ✓
Fréquency	V	 ✓ 	-	-
Thermocouple	v	 ✓ 	V	 ✓
Counter	V	 ✓ 	-	-
Power Analysis	 ✓ 	 ✓ 	-	-
RTDs	-	-	Pt100/Pt200/ Pt500/Pt1000	Pt100/Pt1000

High Speed Data Acquisition System with Printer

Fully configurable printing

You define all print characteristics, such as f(t) or XY mode, paper speed (1mm/h to 200mm/s), number of diagrams or choice of reticles. For each channel, you complete the printout with annotations date, time and channel name.

Large touch-screen display

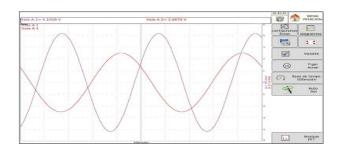
The 8460 data acquisition systems are equipped with a 15.4" touch-screen display, for real-time visualization of tracks those already recorded.

A wide range of layout options adapt to all your applications

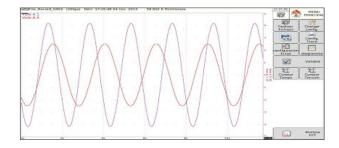
A large color touch screenThe 8460 features 20 fully-configurable automatic measurements. Measurement file processing can be carried out directly on the data acquisition system, using cursors and various zoom functions to interpret your recordings with the utmost precision.

Data analysis and processing

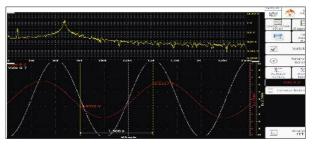
Recording on internal hard disk at 1 Mech/s on 6 simultaneous channels. USB ports are also available for fast data transfer. Thanks to the Ethernet interface, you can easily transfer all your recordings.



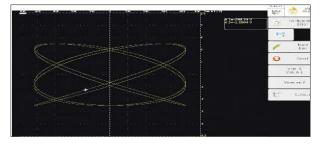
A 1 = 3.2855 V	B 1 = 3.1242 V
A 2 =-0,4420 V	B 2 <-5.0000 V
$A^{3} = 0.8691 V$	B 3 = 0.3609 V
A 4 =-3.7175 V	B 4 =-0.3842 V
A 5 =-3.7175 V	B 5 <-5.0000 V
A 6 = 0.1591 V	B 6 = 0.0000 V



Various operating modes



Real-time FFT analysis is performed, and you can access all functions with ease.



		_				-10.53	尊	B Ropert
					Wales	n İ	DO	NODE : DIRECT
×	NOTICE	0	Charind		Logiques		4	NODE : HEVOIRE
1	Contig		Veldoé	1	Decleocheur	n i		MODE : FKOHER
60		0		-				NOOE :
								GABARIT
							9	ANALYSE RESEAUX
101	XY.	-	_					
	FIEI		Sort Nóm	te.		Enr	egistreme	set
DMM	Nurniersaw		U NGI		0	10.004	-	

Expert Mode: Full access to all configuration functions. User Mode: Restricted access.

XY Mode for plotting one varying signal versus another



DAS1800

A device with new performance and features to meet ever more demanding needs



This new-generation multi-channel data acquisition system is developed and manufactured in France.

Its ability to record and analyze all types of electrical signals (sensors, electrical relays, electrical networks, etc...) makes it ideal for a wide range of industrial applications (maintenance, R&D, production, etc...).

The choice of configurations, through the **selection of acquisition modules** in the device, gives the system **great versatility**, whith the ability to capture events down to the microsecond range.

The DAS1800 was developed to replace the DAS1700. It has been totally redesigned, with a **new interface and new performance features** to meet our customer's increasingly demanding needs.

Some features:

- Increased modularity with 10 slots for simultaneous recording of up to 80 channels at 1 MSa/s/ch.
- A new interface, making the product even more intuitive and easy to use. The device also incorporates numerous context-sensitive aids, explanatory videos and step-by-step configuration mode.
- New performance with the ability to simultaneously record one or more signals at 4 different sampling frequencies. The device also enables «ultra-fast» replay of large recording files, opening up at to 11GB of data per second!



High Speed Modular Data Acquisition Recorder

Features and benefits:

- Stream 40 channels at 1 MSa/s/ch
- Up to 80 analog inputs with MUX8 multiplexed module
- Measure up to +/- 600 VDC
- 10 slots for measurement module:
 - Universal (4 ch)
 - Multiplexed (8 ch)
 - High Impedance (4 ch)
- Temperature measurements with thermocouples and RTDs
- Store sensor information and parameters in the sensor library
- Simultaneous recording at multiple sample rates (up to 4)
- Internal signal conditioning with analog and digital filters
- 15.6" full HD touchscreen display
- 2 TB internal SSD (standard)
- Advanced calculations and automatic measurements
- Battery option (up to 3.5 hours of operation)
- 16 digital input channels (24 V) and dedicated 5 W power rail for sensors
- USB ports (2 USB 3.0 and 2 USB 2.0), 2 LAN ports (1 Gbps), and 1 HDMI port
- WiFi monitoring and control
- Rugged carrying case included



Different acquisition modules



Universal board Fully isolated, versatile, it can record signals from a few mV up to 600V.



Multiplexed board Dedicated to recording process signals, it can record temperatures (thermocouples, Pt100 - Pt1000, etc.) as well as low voltages.



Universal High Impedance Board Identical to the universal board in terms of features, it has an input impedance of $10M\Omega$.









Sefram **EXPRECISION**

sefram.com - bkprecision.com

New features

Battery option for fully autonomous working




Battery option: Allows the device to be used without a power supply, with up to 3 hours 30 minutes of autonomy. It also allows you to continue recording during nterruptions


Digital inputs and alarm outputs

- Equipped with 16 digital inputs, the DAS1800 allows recording of all-or-nothing signals. Recording can also be triggered by one or a combination of these signals.
- The DAS1800 also features 4 alarm outputs for reporting when a recording is triggered, or a threshold is exceeded. These conditions are fully configurable.





External power supplies for your sensors



• The device features power outputs to supply your sensors.

- Choose from 4 different supply voltages:
- +3,3V 500mA
- +5V 500mA
- +12V 400mA
- +24V 200mA

Intuitive banner for menu access

- The DAS1800 is equipped with a banner for quick access to the various menus:
- Configuration of channels and recording triggers
- Signal visualization / realtime display
- Playback of recorded files
- File Manager



New features

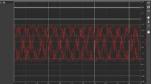
Time-saving advanced functions



Use **drag-and-drop** to view measurements on the real-time display.



DMM display for all channels.



"Oscilloscope" display for all channels.



Organize your recordings by creating directories and document your tests in the recording file: comments, test names, technician names, locations, etc..

Display what you want to see!

You can create **customized displays**, showing only what you want to see, while saving elements you don't want to see in real time.

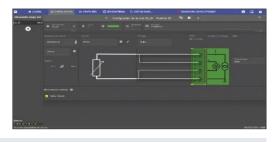


A single physical input for multiple measurements



Easy channel configuration

- Connect only one channel and perform several measurements on the same channel:
- Direct signal
- RMS value
- Frequency and Counters
- Derivative and Integral
- Min, Max, and Average
- Easily configure your measurement channels and view connection diagrams.



Several sampling frequencies on the same signal.



• Record one signal or different signals at different frequencies.

You can have a fast file to avoid missing any transients, and a slower file for signals that don't require fast sampling speed (temperature signals, for example).

Benefit from 4 simultaneous frequency groups

New features

DAS1800

Configure and customize recording triggers



Trigger your recording on one or more threshold conditions, but also after a delay or on a combination of logic and/or analog channels.

Sensor library for fast measurement setup

• Use the **sensor library** to select preconfigured sensors or save settings and scaling for sensors you use regularly and save time when setting up your device.

Commentation Commenter Commenter Commenter			Contrarent Edwards (Destantion)				
E INFORTENENTE LA AN	en 👌 concer	NICOLO 📑 NICOLO		rim rosarmi 👔	a nutlur		
Gers.F							

• Quickly open records containing tens of giga-

bytes of data.

Instant View: Ultra-fast playback of large recording files at 11GB/s opening speed



Import or export saved configurations

- The configuration **export function** saves measurement channel configuration and recording parameter settings.
- The import function automatically configures the device from a previously saved configuration file, or from another DAS1800.



Easy device update




• The device can be updated from a USB stick or directly via the device's Ethernet connection.



Adapt your device to your needs

4 measurement modules available



	Universal board	Multiplexed board	Universal High Impedance Board
Number of channels	4 isolated single-pole channels	8 non-isolated differential channels	4 isolated single-pole channels
Max. voltage	+/- 600V DC or 424 VRMS	+/- 48V DC	+/- 600V DC or 424V RMS
Max. sampling frequency	1Mech/s	5kech/s	1Mech/s
Bandwith	100kHz	1kHz	80kHz
Input impendance	1MΩ	2MΩ	10MΩ
Protection	CAT III 600V	CAT I 48V	CAT III 600V

Ordering information

Base unit:

DAS1800 DAS1800-BAT

Ordering option:

D18-FLE

Base unit DAS1800 Base unit DAS1800 with battery option

DAS1800 with fanless option (convection cooling)

Acquisition modules:

D18-UNI4 D18-MUX8 D18-HIZ4 Universal Board – 4 channels Multiplexed Board – 8 channels Universal High Impedance Board – 4 channels





sefram.com - bkprecision.com

DASpro[®] analysis software

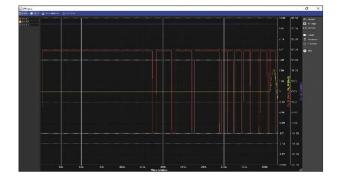
DASpro®

New operating software for a universal file format



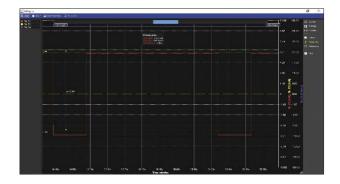
Recording files produced with the DAS1800 are in MDF4 format, containing both raw measurement data and the metadata required to interpret the raw data. The metadata contains, for example, information on how to convert the raw data into usable physical quantities, or the names of signals complying with the ASAM standard.

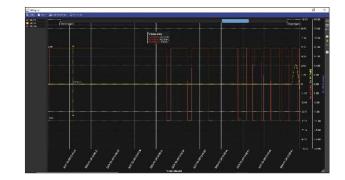
Software with the same interface as the device



Don't get lost when analyzing your files: the DASpro® analysis and export software features the same interface as on the DAS1800.

Advanced features for complete file analysis





Get all the analysis tools you need for your recordings:

- Position cursors,
- Display signal measurements,
- You also have the option of adding a background image so you can compare your curves with a template for example.





Software for quick and easy analysis of all your acquisitions (compatible with all SEFRAM data acquisition systems!)

Are you an engineer, measurement technology expert, scientist or contractor? Are you dealing with complicated measuring tasks or are you responsible for the quality and safety of your products? Then here's your opportunity to get to know FlexPro: the powerful, intuitive software application for analyzing and presenting your data. FlexPro particularly excels in analyzing dynamic processes.

Advantages of FlexPro®

- Search through large amounts of data lightning fast.
- Import measured data in all popular formats.
- Use your analyses on any number of measurements at the click of a button.
- Take advantage of the latest analysis procedures for the precise analysis of your measured data.
- Process millions of measurement values in seconds using your multicore CPU.
- Share your analysis templates with colleagues over your network.

Analyze and Present your Data at the Click of a Button

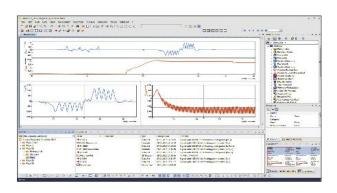
- In FlexPro all elements that you create are linked to each other: from raw data to the final report.
- Use analysis and presentation templates from the extensive FlexPro library and start analyzing your data with just one click!
- Modify the analysis procedure and immediately see the effect on the results.
- Create individual templates and share them over your network.

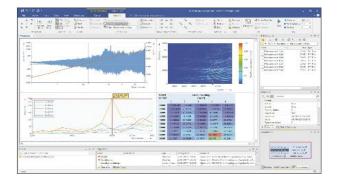
Quickly Analyze Multi-Channel Data

Temperature, acceleration, strain are just some examples of quantities that are usually measured multi-channel. When analyzing test series, the number of data sets to evaluate and results to present vary. The dynamic analysis and presentation features in FlexPro adjust automatically to the data and make it easy for you to analyze this type of data.

Big Data in Test & Measurement

The FlexPro® Data Explorer option indexes measurement data archives on the server or your hard disk. Characteristic quantities are calculated during indexing already. Use configurable queries to search for characteristic quantities or other data attributes and quickly find the data sets you want to analyze.







FlexPro[®] software

FlexPro

Ease of use and enhanced performance

FlexPro offers the high functionality of technical software with the convenience of a Microsoft Office™ application.

- The FlexPro 2017 user interface has been completely redesigned using the Microsoft OfficeTM model.
- Keep an eve on your data with FlexPro's convenient preview function
- With FlexPro Professional, you can use the full performance of your multi-core processor
- Keep working while FlexPro calculates your analyses in the background

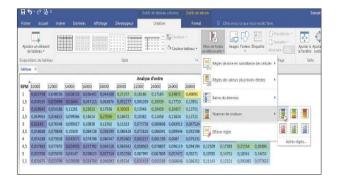
FlexPro - designed to make your work

- You'll love the look and feel of the FlexPro 2017 with Microsoft Office[™]. User-friendly project database with powerful cursors
- Search and import data for all binary formats binary formats of measurement acquisition systems
- Wide selection of predefined analyses
- Data indexing in client/server mode
- Macro recording and playback to make your work easier
- Efficient data exchange with export options
- Compatible with all major manufacturers of data acquisition manufacturers.

Clearly present your results

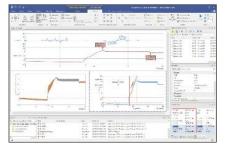
- Take advantage of FlexPro's diverse presentation and design options to highlight the key features of your analyses.
- Choose from a multitude of possible configurations to format your graphs and tables from galleries.- Enhance table legibility with conditional formatting
- Combine measurement data with background maps and videos, for example, to optimally represent a road test





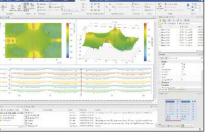
Different versions available

You can choose from different versions of FlexPro, allowing you to tailor the software to your needs.



FlexPro VIEW

The ideal solution for presenting your measurement data





The powerful combination of analysis and presentation



FlexPro PROFESSIONAL The perfect platform for teamwork FlexPro DEVELOPER SUITE The complete solution for your at an attractive price

Mini dataloggers

Mini dataloggers with display

SeframLOG Features

• ALCD, 3 digit

4

- Temperature measurement and record (LOG1601, LOG1620) from -40°C to +85°C
- Relative humidity measurement and record (LOG1620) from 0% to 95%
 - Memory: 50,000 measurements
- Programmable alarms Built-in hanging system
- Supplied with PC software and USB cord





SeframLOG 1620 SeframLOG 1601

n de produit Trens & PAH Data Legger replices ETL agger Earna & Cala ar briges de d'anit - 02 33 40844, 124042(11) ar briges de dir (11, 1144, 12402(11))

of stanopation E10 data alarmae E10 data alarmae T50 collegiarmae T50 2019

Main functions of the PC software:

- Set up of SEFRAMLOG 1601 or 1620
- Download of records, erase records
- Display of records, with zoom and cursors
- Export of data to Excel™
- Graph and data printing

Delivered with: USB cable, software, battery and user manual

Applications: Temperature and humidity monitoring, HVAC monitoring, fridge temperature monitoring, heating system monitoring, cold chain,.....

> 4> V





and the



9

Data Acquisition Solution Accessories

Current clamp

SP 201 - Current clamp (200 AAC, 10 mV/1A, Ø 15 mm)
SP 221 - Current clamp (10 AAC, 100 mV/1A, Ø 15 mm)
SP 230 - Current clamp (1200 AAC, 1 mV/1A, Ø 50 mm)
SP 261 - Current clamp (1200 AAC+DC, 1 mV/1A, Ø 50 mm)
SP 270 - Current clamp (2000 AAC, 1 mV/1A, Ø70 mm)
A1587 - Flex current clamp (30A / 300A / 300A) AC

Shunts

 - 0,01 Ω , 1%, 3A max, with banana connectors - 0,1 Ω , 1%, 1 Amax, with banana connectors - 1 Ω , 0,1%, 0.5A max, with banana connectors - 10 Ω , 0,5%, 0.15A max, with banana connectors - 50 Ω , 0,1%, 50mA max, with banana connectors - 0,01 Ω , 0,5%, 30A max, with banana connectors - 50 Ω , 0,1%, for DAS240

Carrying cases

LCLDR- carrying case for DAS1800916008000- carrying case for DAS1700/8460916008500- carrying case for DAS 1700 with extension984605000- carrying case for 8460902408000- carrying case for DAS240

Logical inputs

902407000 - 16-channel logic cable 917008000 - 16-channel logic adapter box





902407000 - 16-channel logic cable



91700800 - 16-channel logic adapter box





SEFRAM INSTRUMENTS

32, rue Edouard Martel BP55 - 42009 - St Etienne Cedex - France sales@sefram.com **Tél. +33 4.77.59.01.01**

www.sefram.com



After sales departmen

for repair and calibration of your products services@sefram.com Tél. +33 4.77.59.01.01

Sefram **EKPRECISION**

Specifications subject to change without notice - CAT-DAS-EN-2024



